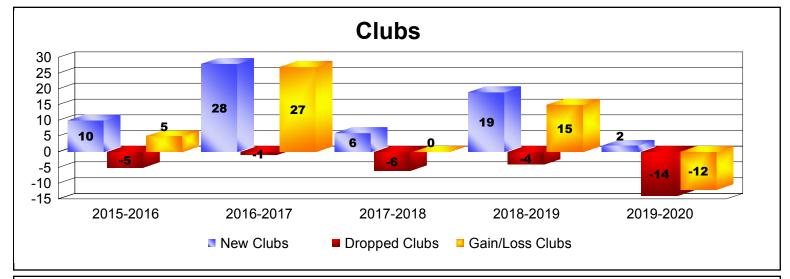
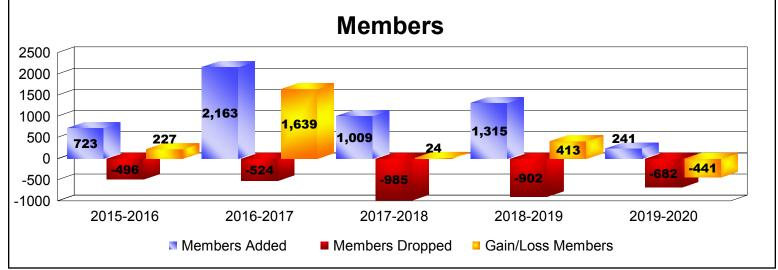
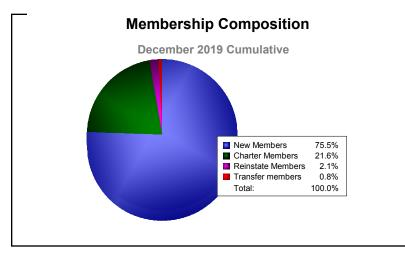
District 318 D

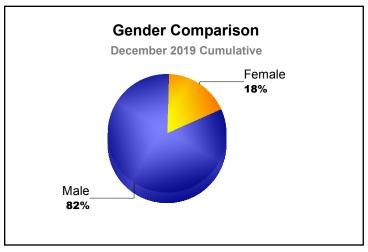
As of December 2019 Cumulative

Year	New Clubs	Dropped Clubs	Gain/ Loss Clubs	New Members	Charter Members	Reinstate Members	Transfer Members	Total Member Added	Total Members Dropped	Gain/ Loss Members
2015-2016	10	-5	5	366	307	43	7	723	-496	227
2016-2017	28	-1	27	1279	780	89	15	2163	-524	1639
2017-2018	6	-6	0	697	231	74	7	1009	-985	24
2018-2019	19	-4	15	699	527	85	4	1315	-902	413
2019-2020	2	-14	-12	182	52	5	2	241	-682	-441
Average	13	-6	7	645	379	59	7	1090	-718	372









MBR0065 Page 1 of 1 1/6/2020 4:34:15AM